Technical sheet:

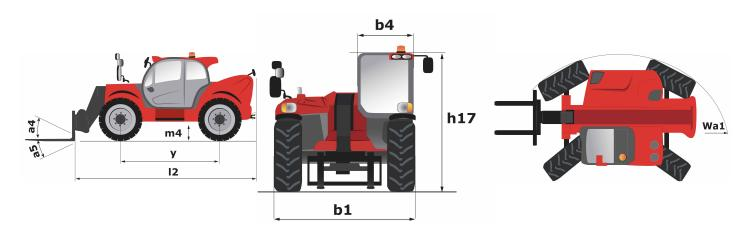
## **MHT-X 10180**






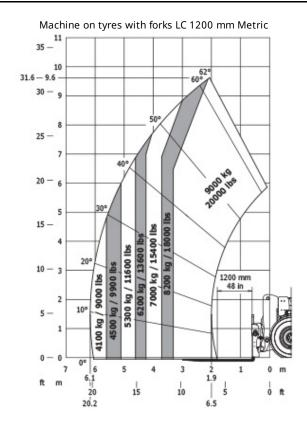
Capacities	Metric	
Max. capacity	Q 18000 kg	
Load centre of gravity	c 600 mm	
Max. lifting height	h3 9.63 m	
Max. Reach	l4 5.56 m	
Weight and dimensions		
Unladen weight (with forks)	24000 kg	
Ground clearance	m4 0,44 m	
Wheelbase	y 3.75 mm	
Length to face of forks	l2 6.65 m	
Overall width	b1 2.52 m	
Overall height	h17 3 m	
Overall cab width	b4 0.93 m	
Tilt-down angle	a5 105 °	
Tilt-up angle	a4 12°	
External turning radius (over tyres)	Wa1 5.5 m	
Outer turning radius (with forks)	b15 6.75 m	
Forks length / width / section	I / e / s 1200 mm x 200 mm / 80 mm	
Frame levelling corrector	a9 10 °	
tires		
Standard tyres	Goodyear - EV-3 - 16 R25	
Number of front wheels / rear wheels	2/2	
Steering wheels (front / rear)	2/2	
Drive wheels (front / rear)	2/2	
Steering mode	2 wheel steer, 4 wheel steer, Crab	mode
Engine		
Engine brand	Mercedes	
Engine norm	Stage III A	
Engine model	OM 904 LA. E3A/1	
Number of cylinders / Capacity of cylinders	4 - 4250 cm <sup>3</sup>	
I.C. Engine power rating / Power (kW)	176 Hp / 129 kW	
Max. torque / Engine rotation	675 Nm@1200 rpm	
Engine cooling system	Water	
Number of batteries	2	
Battery / Batteries capacity	12 V / 120 Ah	
Drawbar pull (Laden)	15970 daN	
Transmission		
Transmission type	Hydrostatic	
Number of gears (forward / reverse)	2/2	
Max. travel speed	25 km/h	
Parking brake	Automatic Negative Hand-bra	ke
Service brake	Hydraulic	
Gradeability (laden)	37 %	
Hydraulics		
Hydraulic pump type	Load sensing pump	
Hydraulic flow - Pressure	205 I/min - 350 Bar	
Tank capacities		
Engine oil	211	
Hydraulic oil	290 1	
Fuel tank	315	
Noise and vibration		
Noise at driving position (LpA)	80 dB(A)	
Noise to environment (LwA)	107 dB(A)	
Vibration on hands/arms	< 2.5 m/s	
Miscellaneous		
Safety / Safety cab homologation	Standard EN 15000 - ROPS - FOPS cab	(level 2)
Controls	JSM	
Attachment recognition system (E-Reco)	Standard	

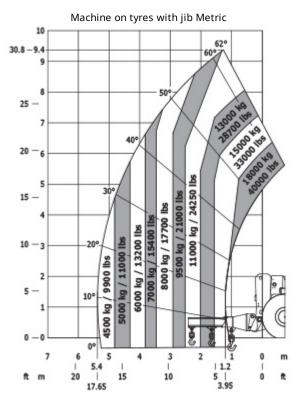
## **Dimensional drawing**



## Load chart











Siège Social 430 rue de l'Aubinière - 44150 Ancenis Cedex - France Tel: +33(0)2 40 09 10 11 - Fax: +33 (0)2 40 09 10 97 www.manitou.com



This brochure describes versions and configuration options for Manitou products which may be fitted with different equipment. The equipment described in this brochure may be standard, optional or not available depending on version. Manitou reserves the right to change the specifications shown and described at any time and without prior warning. The manufacturer is not liable for the specifications given. For more information, contact your Manitou dealer. Non-contractual document. Product descriptions may differ from actual products. List of specifications is not comprehensive. The logos and visual identity of the company are the property of Manitou and may not be used without authorisation. All rights reserved. The photos and diagrams contained in thisbrochure are provided for information only.

MANITOU BF SA - Limited company with board of directors - Share capital: 39,668,399 euros - 857 802 508 RCS Nantes