Technical sheet:

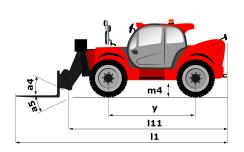
## MT-X 1840 A



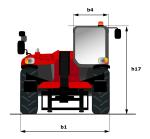


Capacities		Metric
Max. capacity	Q	4000 kg
Max. lifting height	h3	17.55 m
Max. Reach	14	9.6 m
Breakout force with bucket		8400 daN
Weight and dimensions		3-100 ddi <b>v</b>
Overall length to carriage	l11	6.16 m
Overall width	b1	2.42 m
Overall height	h17	2.45 m
Wheelbase	у	3.07 m
Ground clearance	m4	0.42 m
Overall cab width	b4	0.89 m
Tilt-up angle	a4	90 °
Tilt-down angle	a5	90 °
External turning radius (over tyres)	Wa1	3.94 m
Unladen weight (with man basket)	· · · · · · · · · · · · · · · · · · ·	12560 kg
Tyres type		Pneumatic
Standard tyres		Alliance 400/80 - 24 - 162A8
	1/e/s	1200 mm x 125 mm / 50 mm
Forks length / width / section  Performances	1/e/5	1200 11111 X 123 111111 / 30 111111
		18 s
Lifting		
Lowering Extension		14.4 s 17.9 s
Retraction		16.5 s
Crowd		5.1 s
		4 s
Dump		45
Engine Engine hrand		Perkins
Engine brand		
Engine norm		Stage III A
Engine model		1104D-44TA
Number of cylinders / Capacity of cylinders		4 - 4400 cm³
I.C. Engine power rating - Power (kW)		101 Hp / 74.5 kW
Max. torque / Engine rotation		400 Nm @ 1400 rpm
Drawbar pull (Laden)		10000 daN
Transmission		T. C.
Transmission type		Torque Converter
Number of gears (forward / reverse)		4/4
Max. travel speed		24.9 km/h
Parking brake		Automatic Negative Hand-brake
Service brake		Oil-immersed multi-discs braking on front & rear axles
Hydraulics		
Hydraulic pump type		Gear pump
Hydraulic flow / Pressure		167 l/min / 265 Bar
Tank capacities		
Engine oil		11.40
Hydraulic oil		135
Fuel tank		140 I
Noise and vibration		1-01
Noise at driving position (LpA)		82 dB(A)
Noise to environment (LwA)		105 dB(A)
Vibration on hands/arms		< 2.5 m/s
Compatible platform		< 2.J III/S
Platform capacity	Q	1000 kg
	Ų	1000 kg
Number of people (inside)	In 1 av	
Platform dimensions (length x width)	lp / ep	5000 m x 1200 m
Platform weight*		1150 kg
Miscellaneous  Steering webselv (Seet America)		2/2
Steering wheels (front / rear)		2/2
Drive wheels (front / rear)		2/2
Safety cab homologation		ROPS - FOPS cab (level 2)
Controls		JSM

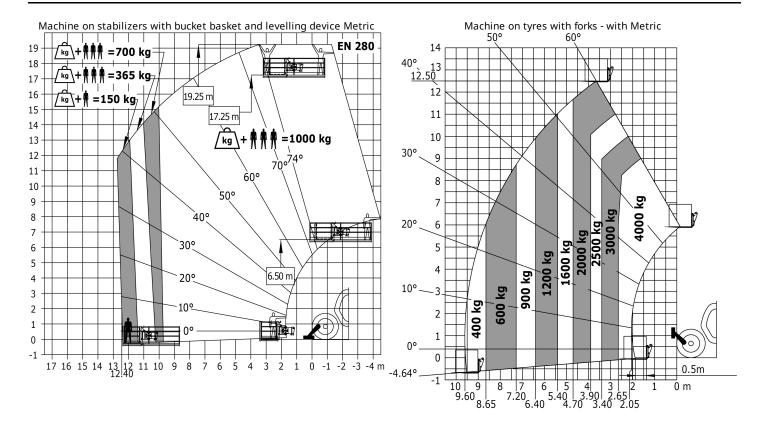
## **Dimensional drawing**







## Load chart







Siège Social 430 rue de l'Aubinière - 44150 Ancenis Cedex - France Tel: +33(0)2 40 09 10 11 - Fax: +33 (0)2 40 09 10 97 www.manitou.com



This brochure describes versions and configuration options for Manitou products which may be fitted with different equipment. The equipment described in this brochure may be standard, optional or not available depending on version. Manitou reserves the right to change the specifications shown and described at any time and without prior warning. The manufacturer is not liable for the specifications given. For more information, contact your Manitou dealer. Non-contractual document. Product descriptions may differ from actual products. List of specifications is not comprehensive. The logos and visual identity of the company are the property of Manitou and may not be used without authorisation. All rights reserved. The photos and diagrams contained in thisbrochure are provided for information only.

MANITOU BF SA - Limited company with board of directors - Share capital: 39,668,399 euros - 857 802 508 RCS Nantes